

Most Charged Offenses & Jail Population

Presented by

Lee Crayton

Strategy & Innovation



2021 Top 20 Most Charged Offenses

ALL OFFENSES

Rank	Description	Rank	Description
1	EXPIRED REGISTRATION CARD/TAG	11	POSSESS DRUG PARAPHERNALIA
2	SPEEDING	12	RESISTING PUBLIC OFFICER
3	NO OPERATORS LICENSE	13	ASSAULT ON A FEMALE
4	DWLR NOT IMPAIRED REV	14	CANCL/REVOK/SUSP CERTIF/TAG
5	OPERATE VEH NO INS	15	SIMPLE ASSAULT
6	FICT/ALT TITLE/REG CARD/TAG	16	NO LIABILITY INSURANCE
7	DRIVE/ALLOW MV NO REGISTRATION	17	RECKLESS DRVG-WANTON DISREGARD
8	DRIVING WHILE IMPAIRED	18	INJURY TO PERSONAL PROPERTY
9	SECOND DEGREE TRESPASS	19	DWLR IMPAIRED REV
10	MISDEMEANOR LARCENY	20	POSSESS METHAMPHETAMINE

FELONY OFFENSES

Rank	Description	Rank	Description
1	POSSESS METHAMPHETAMINE	11	BREAK OR ENTER A MOTOR VEHICLE
2	FELONY POSSESSION SCH II CS	12	MAINTN VEH/DWELL/PLACE CS (F)
3	POSSESS STOLEN MOTOR VEHICLE	13	ASSAULT BY STRANGULATION
4	TRAFFICKING, OPIUM OR HEROIN	14	FELONY POSSESSION SCH I CS
5	BREAKING AND OR ENTERING (F)	15	LARCENY OF MOTOR VEHICLE (F)
6	OBTAIN PROPERTY FALSE PRETENSE	16	UTTERING FORGED INSTRUMENT
7	LARCENY AFTER BREAK/ENTER	17	THIRD DEG SEX EXPLOIT MINOR
8	PWIMSD SCH II CS	18	FLEE/ELUDE ARREST W/MV (F)
9	POSSESSION OF FIREARM BY FELON	19	FORGERY OF INSTRUMENT
10	FELONY LARCENY	20	SECOND DEG SEX EXPLOIT MINOR

^{*} Source: Measuring Justice Dashboard, UNC School of Government Criminal Justice Innovation Lab



2021 Top 20 Most Charged Offenses All Offenses

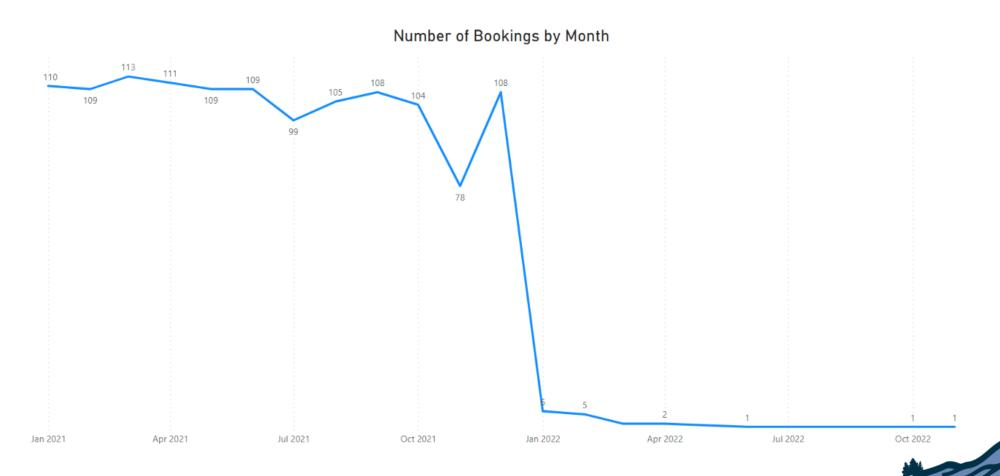
Represented 13,250 charged offenses*

- 1,281 bookings into the detention facility had one of these charges on the booking and:
 - the associated process type was for a new charge and issued in 2021,
 - the charge was the most serious on the booking, and
 - the booking remained in custody after appearing before magistrate

Rank	Description	Rank	Description
1	EXPIRED REGISTRATION CARD/TAG	11	POSSESS DRUG PARAPHERNALIA
2	SPEEDING	12	RESISTING PUBLIC OFFICER
3	NO OPERATORS LICENSE	13	ASSAULT ON A FEMALE
4	DWLR NOT IMPAIRED REV	14	CANCL/REVOK/SUSP CERTIF/TAG
5	OPERATE VEH NO INS	15	SIMPLE ASSAULT
6	FICT/ALT TITLE/REG CARD/TAG	16	NO LIABILITY INSURANCE
7	DRIVE/ALLOW MV NO REGISTRATION	17	RECKLESS DRVG-WANTON DISREGARD
8	DRIVING WHILE IMPAIRED	18	INJURY TO PERSONAL PROPERTY
9	SECOND DEGREE TRESPASS	19	DWLR IMPAIRED REV
10	MISDEMEANOR LARCENY	20	POSSESS METHAMPHETAMINE

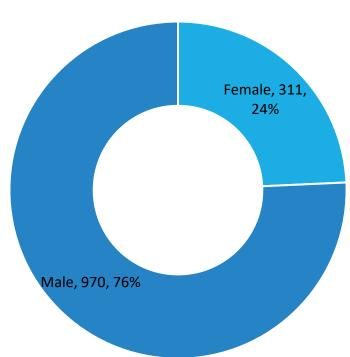
^{*} Source: Measuring Justice Dashboard, UNC School of Government Criminal Justice Innovation Lab

2021 Top 20 Most Charged Offenses All Offenses

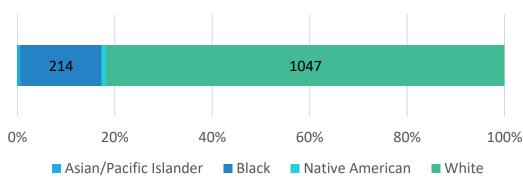


2021 Top 20 Most Charged Offenses All Offenses

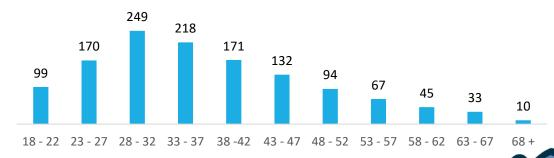




Bookings by Race



Bookings by Age



2021 Top 20 Most Charged Offenses All Offenses – Relative Rate Index

- Booking rates 18+ population
 - Black: 1.7%
 - White: 0.5%
 - Black people 3.2 times more likely to be booked than white people
- Booking rates female 18+ population
 - Black: 0.5%
 - White: 0.3%
 - Black women 2.0 times more likely to be booked than white women
- Booking rates male 18+ population
 - Black: 3%
 - White: 0.8%
 - Black men 3.6 times more likely to be booked than white men

- Average length of stay: 6.1 days
 - Black population: 7.6
 - White population: 5.6
 - Black people in custody an average of 1.3 times longer
 - Black female population: 7.5
 - White female population: 3.5
 - Black women in custody an average of 2.7 times longer than white women
 - Black male population: 7.6
 - White male population: 6.6
 - Black men in custody an average of 1.1 times longer than white men



2021 Top 20 Most Charged Offenses Felony Offenses

Represented 1,648 charged offenses*

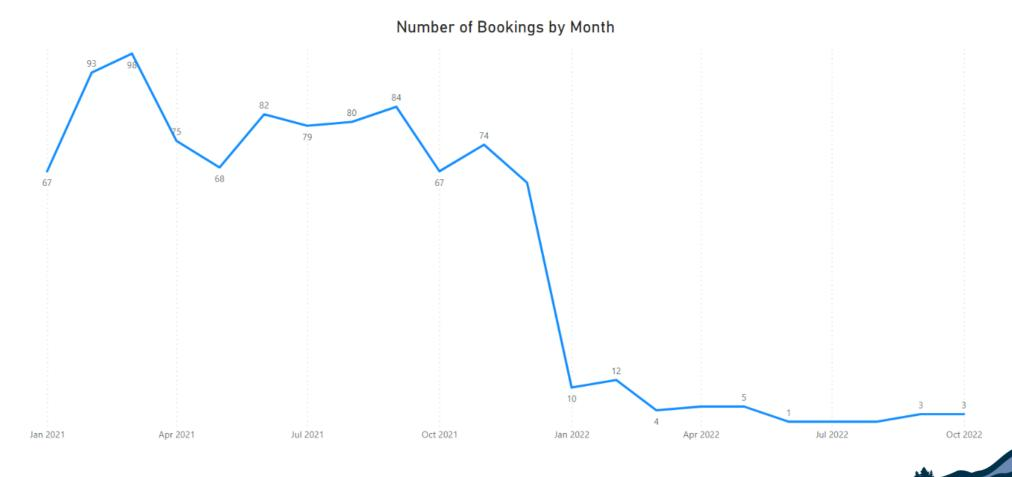
- 997 bookings into the detention facility had one of these charges on the booking and:
 - the associated process type was for a new charge and issued in 2021,
 - the charge was the most serious on the booking, and
 - the booking remained in custody after appearing before magistrate

Rank	Description	Rank	Description
1	POSSESS METHAMPHETAMINE	11	BREAK OR ENTER A MOTOR VEHICLE
2	FELONY POSSESSION SCH II CS	12	MAINTN VEH/DWELL/PLACE CS (F)
3	POSSESS STOLEN MOTOR VEHICLE	13	ASSAULT BY STRANGULATION
4	TRAFFICKING, OPIUM OR HEROIN	14	FELONY POSSESSION SCH I CS
5	BREAKING AND OR ENTERING (F)	15	LARCENY OF MOTOR VEHICLE (F)
6	OBTAIN PROPERTY FALSE PRETENSE	16	UTTERING FORGED INSTRUMENT
7	LARCENY AFTER BREAK/ENTER	17	THIRD DEG SEX EXPLOIT MINOR
8	PWIMSD SCH II CS	18	FLEE/ELUDE ARREST W/MV (F)
9	POSSESSION OF FIREARM BY FELON	19	FORGERY OF INSTRUMENT
10	FELONY LARCENY	20	SECOND DEG SEX EXPLOIT MINOR

^{*} Source: Measuring Justice Dashboard, UNC School of Government Criminal Justice Innovation Lab

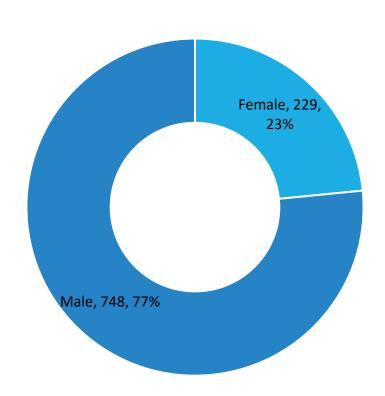


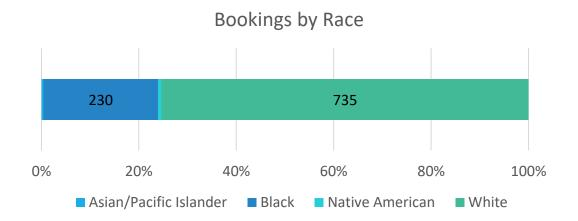
2021 Top 20 Most Charged Offenses Felony Offenses



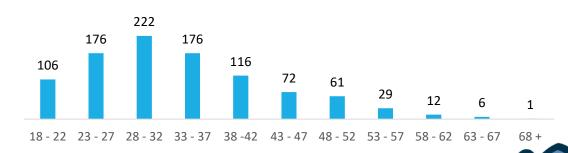
2021 Top 20 Most Charged Offenses Felony Offenses







Bookings by Age



2021 Top 20 Most Charged Offenses Felony Offenses – Relative Rate Index

- Booking rates 18+ population
 - Black: 1.8%
 - White: 0.4%
 - Black people 4.9 times more likely to be booked than white people
- Booking rates female 18+ population
 - Black: 0.5%
 - White: 0.3%
 - Black women 2.8 times more likely to be booked than white women
- Booking rates male 18+ population
 - Black: 3.2%
 - White: 0.6%
 - Black men 5.5 times more likely to be booked than white men

- Average length of stay: 29.5 days
 - Black population: 39.1
 - White population: 28.6
 - Black people in custody an average of 1.3 times longer
 - Black female population: 8.9
 - White female population: 15.6
 - White women in custody an average of 1.8 times longer than black women*
 - Black male population:44.3
 - White male population: 30.7
 - Black men in custody an average of 1.4 times longer than white men





^{*} Small population size, interpret with caution

Questions?

