School Capital Fund Commission



August 15, 2016

Welcome & and a second with the second with th







Senate Bill 888

GENERAL ASSEMBLY NORTH CAROLINA SESSION 2015

SESSION LAW 2016-19 SENATE BILL 888

AN ACT TO AMEND THE BUNCOMBE COUNTY SCHOOL CAPITAL FUND COMMISSION







- Amends law from 1983
- Article 39 sales tax revenue only
- Allocation no longer based on ADM



• For public school capital needs in excess of \$100,000



Appointment of 5th Member

Current Appointments

- Brownie Newman Vice Chair, BOCC Buncombe County Appointed Representative
- Ellen Frost Board Member, BOCC Buncombe County Appointed Representative
- Pat Bryant Board Member, BCS
 Buncombe County Schools Representative
- Donna Watson Retired CFO, ACS
 Asheville City School Representative
- Vacant SCFC Appointment







SCFC By-laws Discussion

SCFC By-laws

- Appointment of officers
- Roles and responsibilities
- Decisions required
- Approval at next meeting







Current Obligations

School Capital Commission Projects As of July 1, 2016

	Debt			
	Issuance	Original	Remaining	
Project	Year	Debt Amount	Principal Balance	
Enka Intermediate School	2015	27,595,706	23,275,000	
Indoor Swimming Pool	2015	6,544,836	5,305,000	
Asheville Middle School	2014	43,688,362	36,190,000	
Isaac Dickson Elementary School	2014	22,654,402	18,765,000	
AHS Lab Renovations	2010	3,800,000	2,270,000	
South Buncombe & North Buncombe Intermediate Schools	2009	36,465,000	19,678,355	
ACS - Construction/Remodeling	2009	2,703,727	1,474,187	
BCS - Construction/Remodeling	2009	3,100,529	1,770,813	
ACS - AHS Cafeteria Addition	2006	8,612,282	4,185,649	
BCS - Enka Reno, Enka Roofing, Fernihurst Reno, Maple Reno, OneStop				
Center, Paving	2006	33,956,397	11,412,854	
ACS - Avl Middle Reno, Hall Fletcher, Jones Primary	1997/2000	4,425,756	3,268,251	
BCS - Erwin High Reno, South Buncombe Middle, Enka Elem, Erwin Middle				
Reno, Leicester Elem, Johnston Elem	1997/2000	27,007,171	19,943,757	
Grand Total		\$ 220,554,168	\$ 147,538,866	



Funding Forecast

Assumptions:

- Revenue growth based on current trends
- All projects funded through debt issuances
- 20 year project life
- Interest rates consistent with current trends





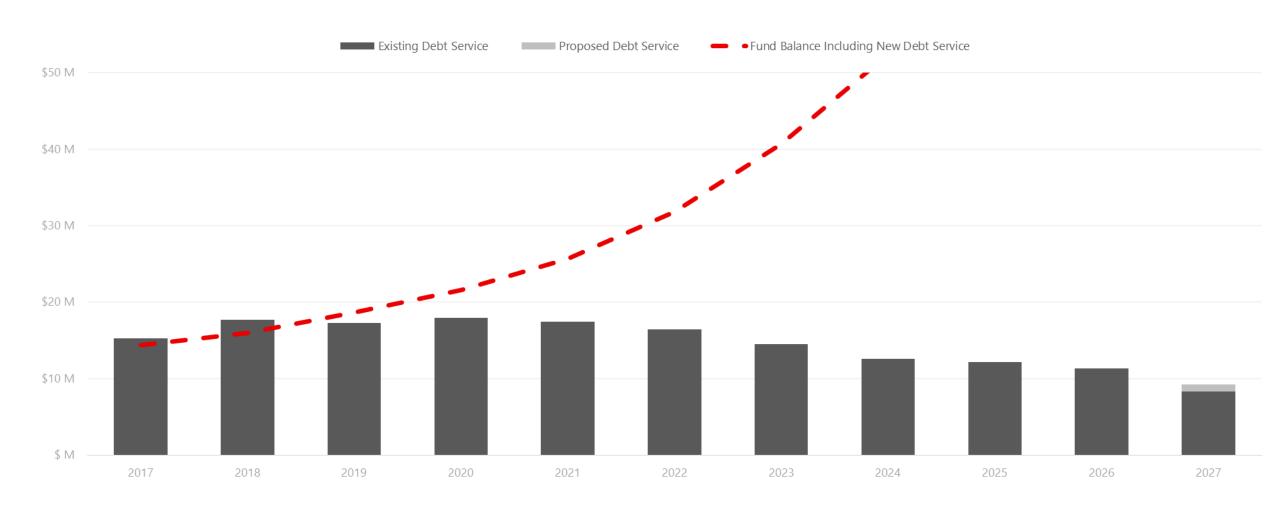
Public School Capital Needs Fund Cash Flow Forecast

	FY2017	FY2018	FY2019	FY2020	FY2021	FY2022	FY2023
Beginning balance	\$29,254,243	\$14,331,267	\$15,763,438	\$18,411,799	\$21,187,354	\$25,244,324	\$31,217,615
REVENUES							
Article 39 Sales Tax	18,146,657	18,872,524	19,627,425	20,412,522	21,229,022	22,078,183	22,961,311
Build America Bonds Subsidies	187,220	187,220	187,220	187,220	187,220	187,220	187,220
Interest Earnings/Other	167,219	94,363	98,137	102,063	106,145	110,391	114,807
Total revenues	18,501,097	19,154,106	19,912,782	20,701,804	21,522,388	22,375,794	23,263,337
EXPENDITURES							
Approved Projects in Progress	18,133,479	-	-	-	-	-	-
Debt Service (includes impact of various refundings)	15,290,593	17,721,936	17,264,420	17,926,249	17,465,417	16,402,504	14,522,864
Total expenditures	33,424,072	17,721,936	17,264,420	17,926,249	17,465,417	16,402,504	14,522,864
Revenues over (under) expenditures	(14,922,976)	1,432,171	2,648,361	2,775,555	4,056,970	5,973,290	8,740,474
Ending balance	\$14,331,267	\$15,763,438	\$18,411,799	\$21,187,354	\$25,244,324	\$31,217,615	\$39,958,088



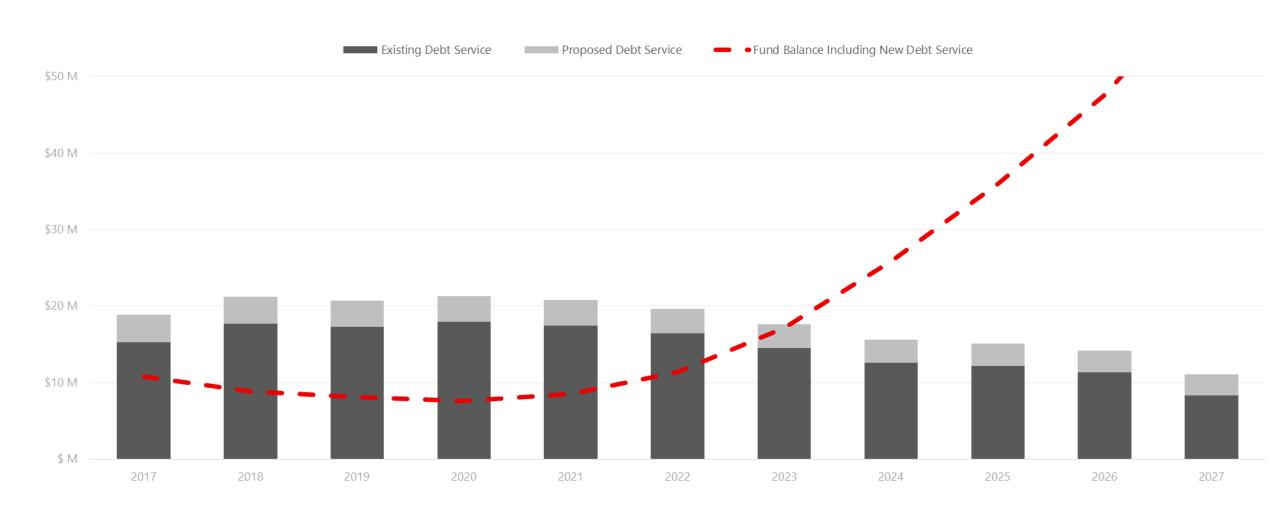
Demo: Impact of Debt Service

Estimated Fund Balance, No New Debt Service



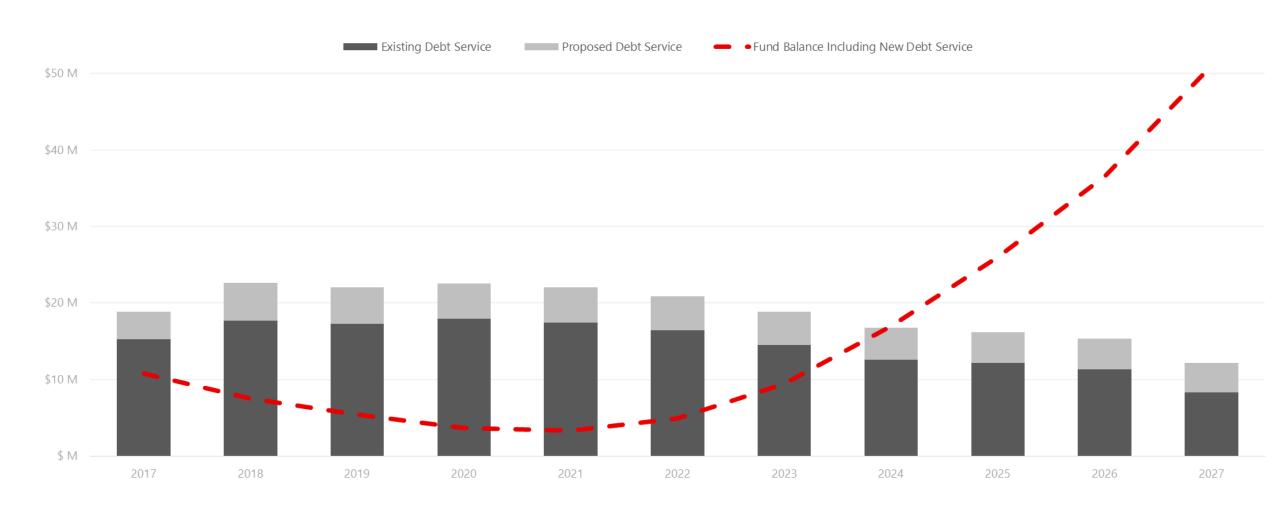
Estimated Fund Balance, \$40M New Debt in FY2017

-\$10 M

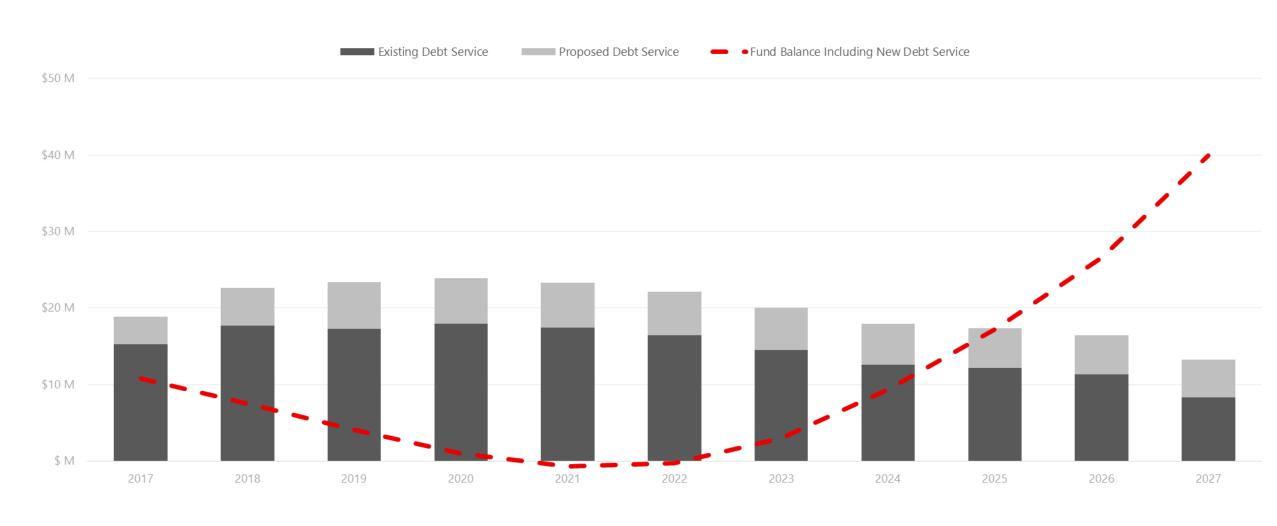


Estimated Fund Balance, \$15M New Debt in FY2018

-\$10 M

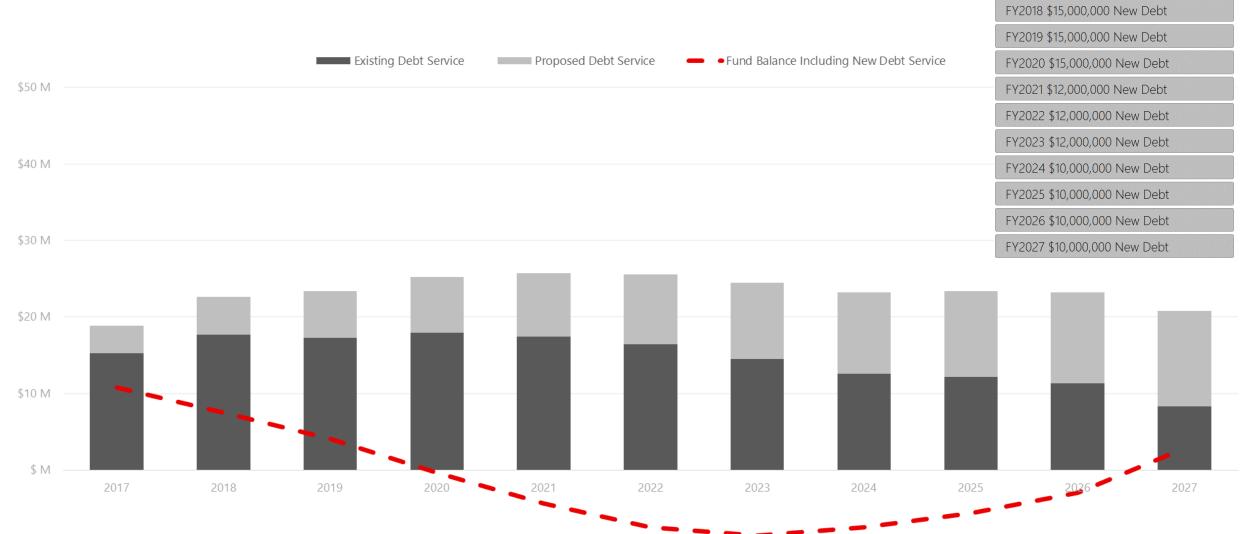


Estimated Fund Balance, \$15M New Debt in FY2019



-\$10 M

Estimated Fund Balance, including all Example Debt Issuances

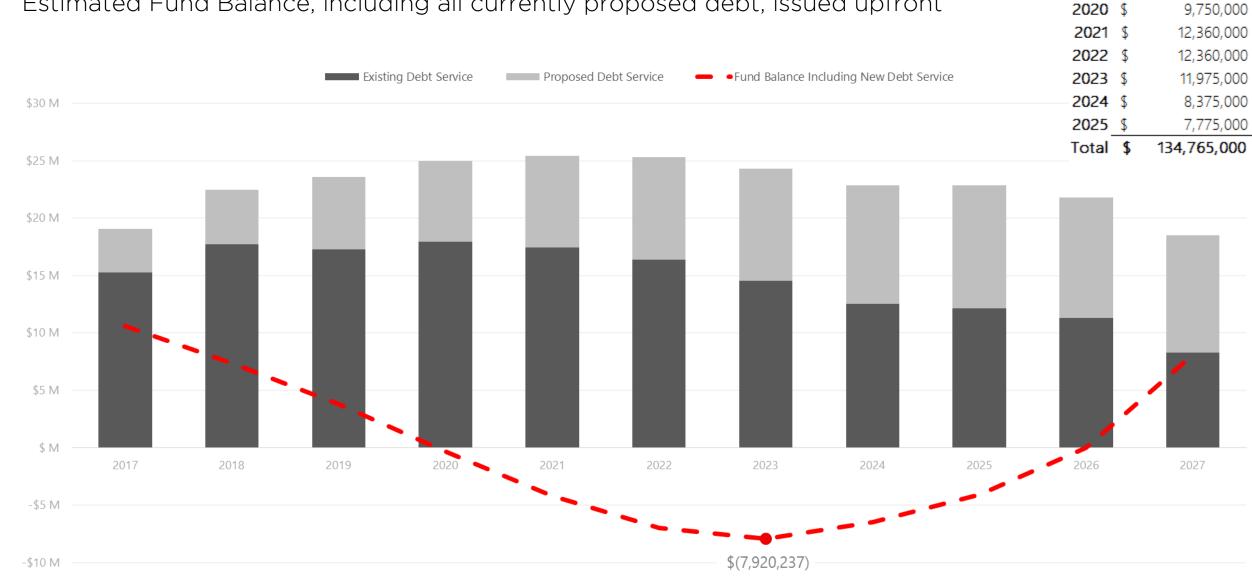


Example Debt Issuances

FY2017 \$40,000,000 New Debt

Scenario #1: All Currently Proposed Debt

Estimated Fund Balance, including all currently proposed debt, issued upfront



Proposed

42,145,000

11,810,000

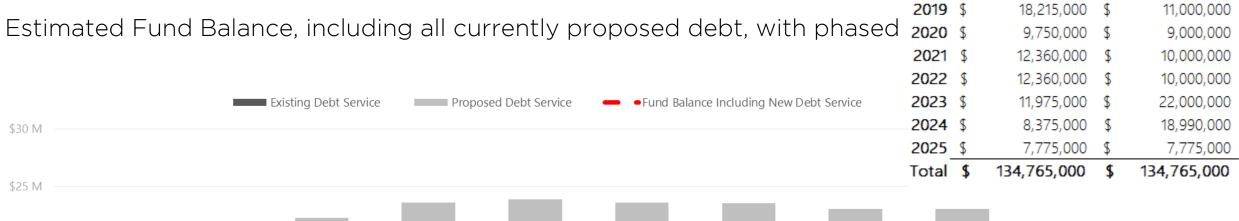
18,215,000

2017 \$

2018 \$

2019 \$

Scenario #2: All Currently Proposed Debt, Cash Flow Managed



Proposed

2017 \$ 2018 \$

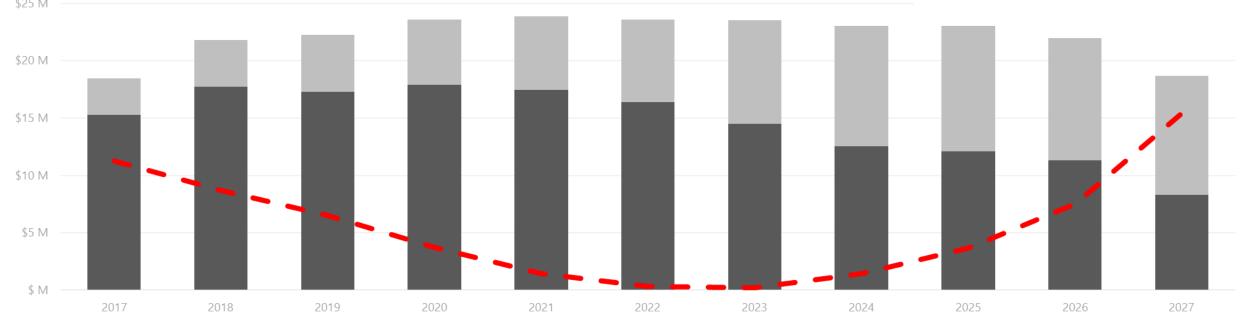
42,145,000 \$

11,810,000 \$

Issued

35,000,000

11,000,000



-\$5 M

-\$10 M



Initial Requests

To be discussed at a future time



Meetings & Dates

Contact Information

Tim Flora
Director of Finance
Tim.Flora@buncombecounty.org
828.250.4137