

# **Buncombe County**The Health of Our Community

State of the County Report 2004

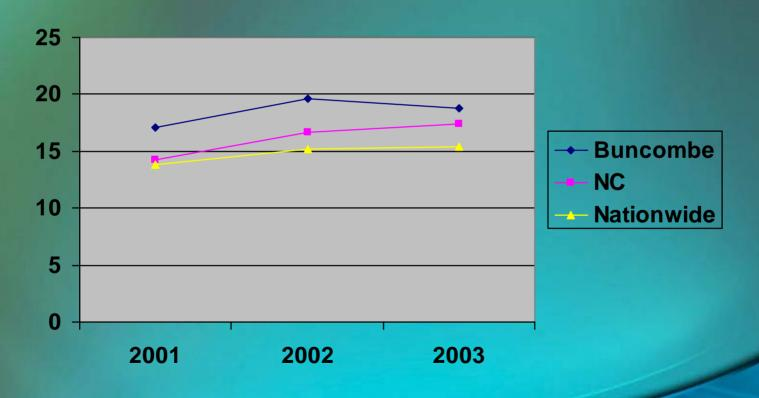
"Just as your doctor takes your vital signs to help determine your health status, we as community leaders in health must consistently monitor the health of our community population as a whole."

George F. Bond, Jr., MPH
Director, Buncombe County Health Center
Board Chair, HealthPartners

#### **Priorities**

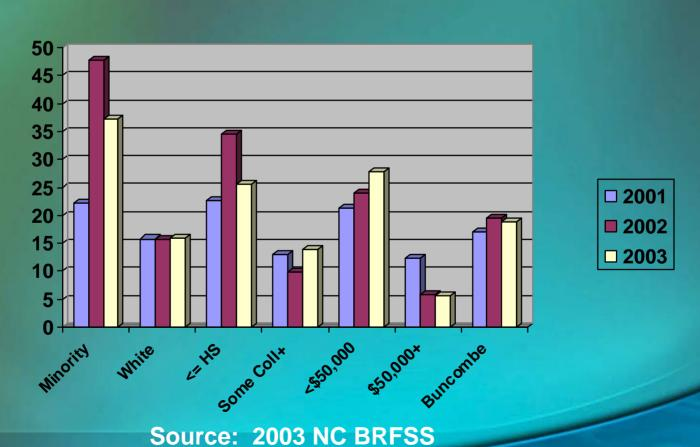
- Access to Health Care
- Access to Dental Care
- Access to Mental Health
- Eliminating Disparities in Health Care
- Medication Assistance

Percentage of Adults Ages 18 - 64 Reporting No Health Care Coverage

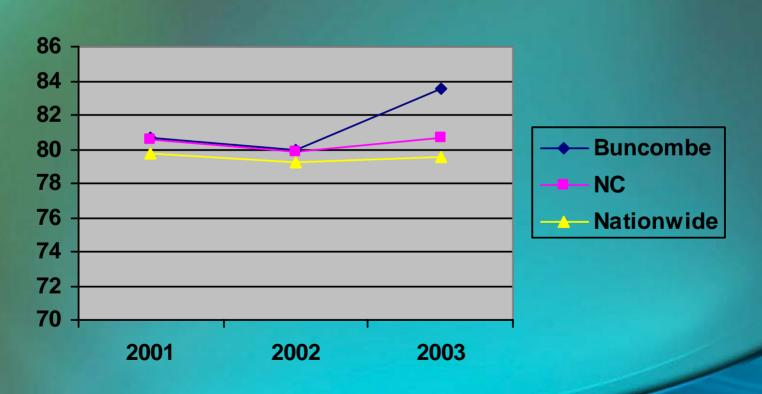


Source: NC BRFSS (Behavioral Risk Factor Surveillance System)

Adults 18 - 64 Reporting No Health Care Coverage in Buncombe County

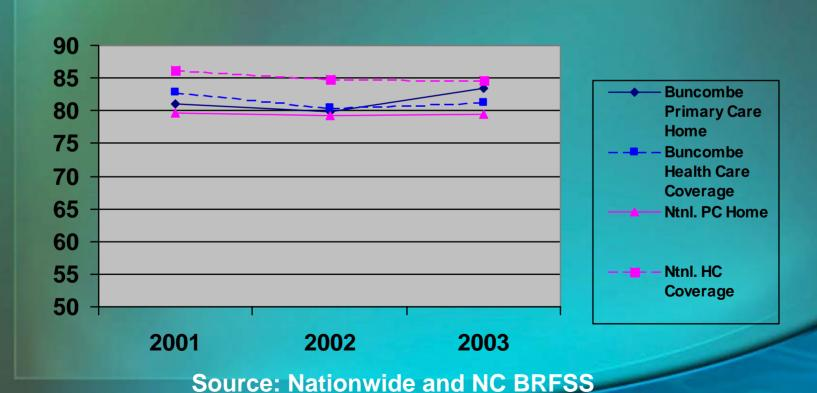


Percentage of Adults Ages 18 - 64 Reporting
A Primary Care Home



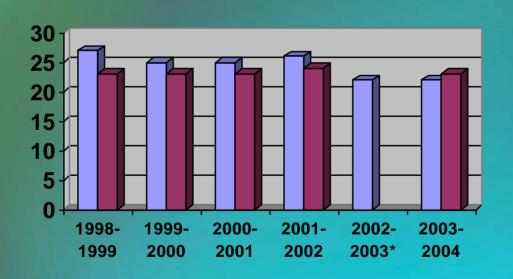
**Source: Nationwide and NC BRFSS** 

Percentage of Adults 18 - 64 with Primary Care
Home / Health Care Coverage, Buncombe County
and Nationwide



- Community Strategies
  - Community Clinics Coalition
    - Medication Assistance
    - Primary Care Access
    - Dental Access

Percentage of Buncombe Kindergarteners With Untreated Dental Disease

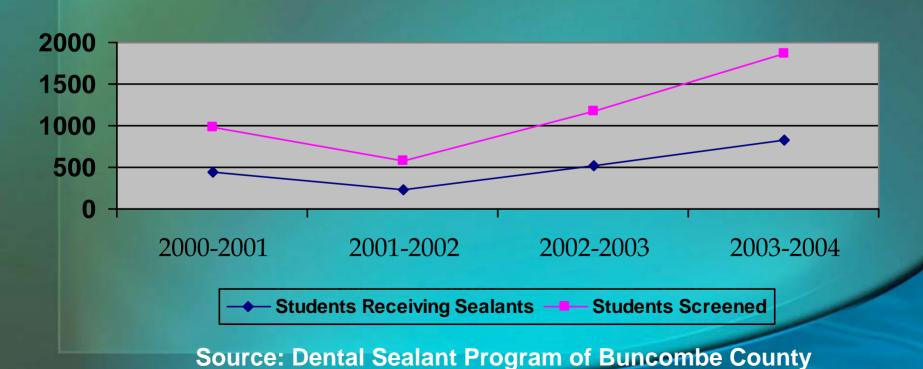


□ Buncombe County■ North Carolina

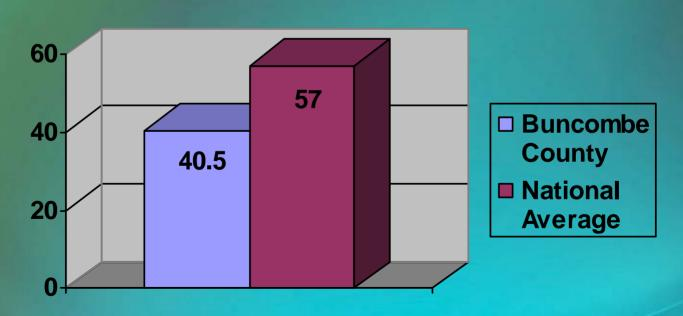
\*No state comparison data is available for the 2002-2003 school year

Source: NC DHHS Oral Health Section and BCHC Dental Outreach Program

Children's Dental Sealant Program of Buncombe County

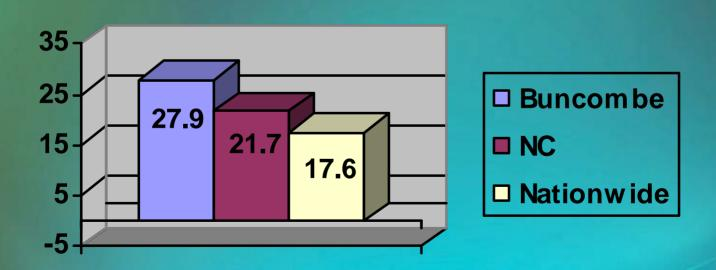


Dentist to Population Ratio per 100,000 Residents



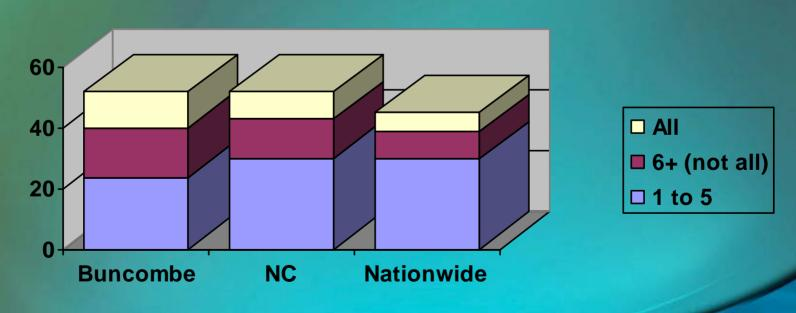
Source: BC Task Force on Adult Access to Dental Care

Percentage of Adults 18-64 Who Have
Lost 6 or More or All Permanent Teeth
Due to Decay or Gum Loss



**Source: 2002 NC BRFSS** 

Permanent Teeth Removed Due to Tooth Decay or Gum Disease



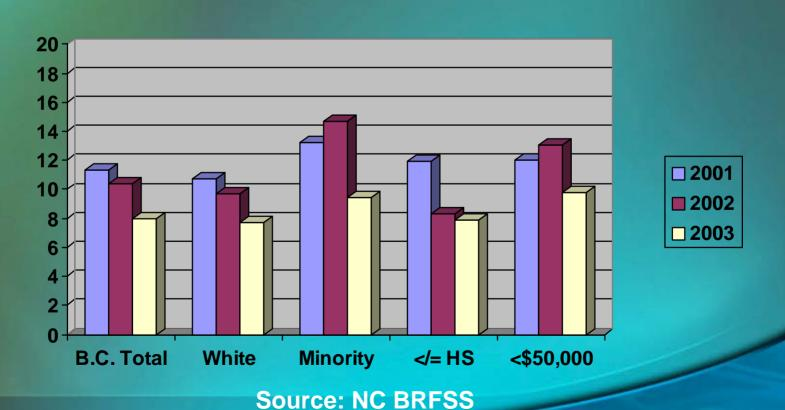
Source: 2002 NC BRFSS

- Community Strategies
  - BCHC Open Wide Program
  - Children's Dental Sealant Program
  - Adult Access to Dental Care Task Force

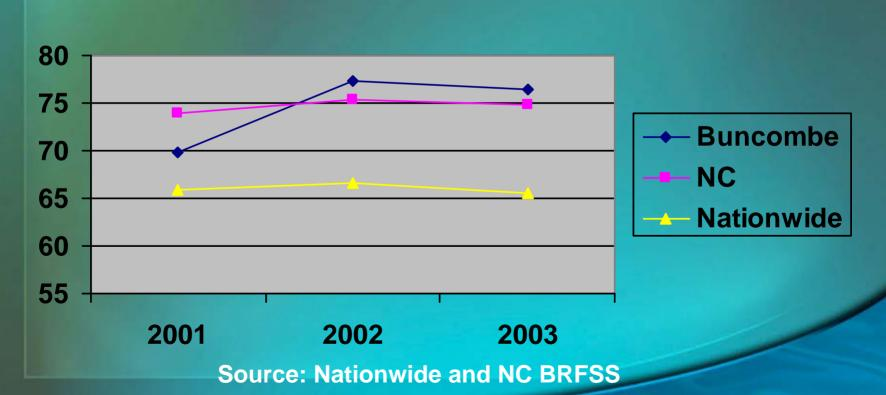




Percentage of Buncombe Adults 18-64 Who Report
Their Mental Health was Not Good 8 or More Days
in the Last 30



Percentage of Adults 18-64 Reporting No Poor Mental Health Days in the Past Month

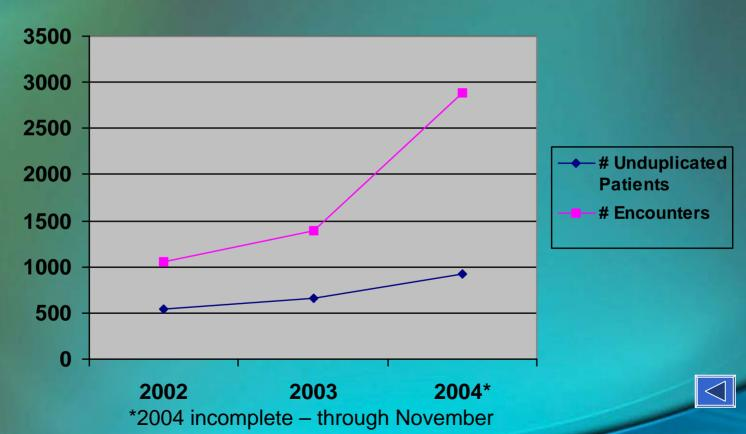


- Community Strategies
  - CURES program
  - Mental Health Task Force





**CURES Program Services by Calendar Year** 

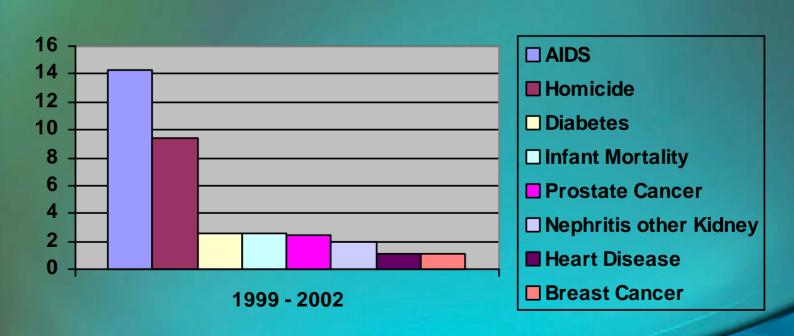


Source: BCHC reports from Mitchell & McCormick Patient Management System

# **Eliminating Disparities**

Disparity Ratio

Buncombe Minority Death Rates 1999-2002

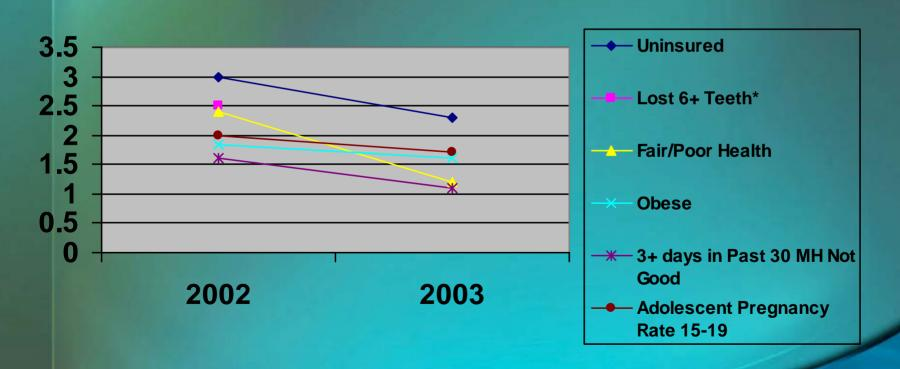


Source: NC DHHS State Center for Health Statistics

# **Eliminating Disparities**

Disparity Ratio for Buncombe Minority Population:

Behavioral Risk Factors



**Source: NC BRFSS** 

# **Eliminating Disparities**

- Community Strategies
  - Asheville-Buncombe Institute of Parity Achievement (ABIPA)
  - ABC Kids DSS

Latino Steering Committee



## **Medication Assistance**

FY 2004 Safety-Net Medication Assistance Programs\*

**Dollar Value of Medications** 

\$4,624,784

**Patients Served** 

4,005

<sup>\*</sup>Includes data for BCHC, Mission and ABCCM. Some variation in FY by site.


<sup>\*</sup>Additional medication assistance programs serve low-income residents, however data was not available for this report.

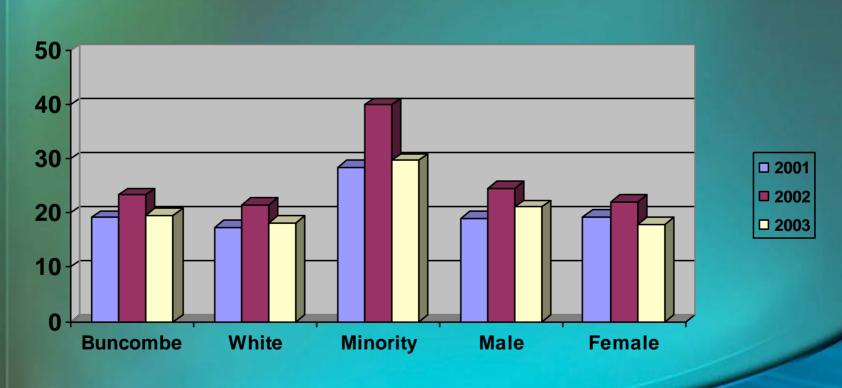
## **Medication Assistance**

- Community Strategies
  - Medication Assistance Task Force



# **Emerging Issues: Obesity**

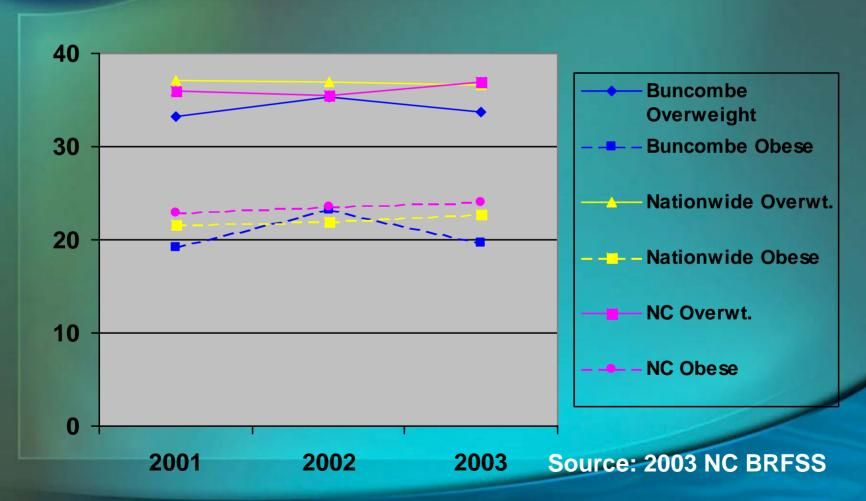




**Source: NC BRFSS** 

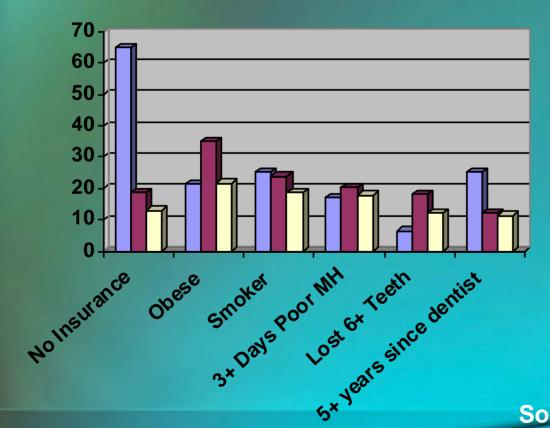
# **Emerging Issues: Obesity**

Percentage of Adults Ages 18-64 who are Overweight or Obese



#### **Emerging Issues: Disparities**

Risk Factors by Race/Ethnicity:
North Carolina Adults Ages 18 - 64

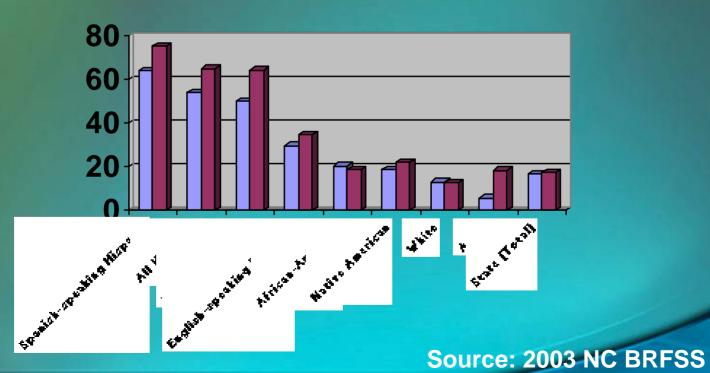


- ☐ Hispanic
- African-American
- □ White

Source: 2003 NC BRFSS

#### **Emerging Issues: Disparities**

Percentage of North Carolinians with No Health Care Coverage, by Race/Ethnicity



□ 2002 **■** 2003

# **Emerging Issues: Obesity**

- Community Strategies
  - Healthy Buncombe Coalition
    - BMI data in elementary schools
    - Mini-grants to middle schools
    - ABC Let's Go program



# CHA 2005



## **Summary of Data Sources**

- Buncombe County Community Health Assessment (CHA 2000) Phone Survey
- Behavioral Risk Factor Surveillance System (BRFSS) Data
- North Carolina State Center for Health Statistics

## For More Information...

 Buncombe County Health Center (828) 250-5040

HealthPartners
 (828) 253-7009