





TABLE OF CONTENTS

Message from the Board of Commissioners2
The Buncombe County Sustainability Partnership3
Executive Summary4
Introduction
Developing the Plan Update12
Plan Update14
COMMUNITY
Quality Education16
Healthy Living18
Affordable, Green and Livable Housing20
Citizen Involvement
Equity in Access24
Safe, Resilient Community26
ENVIRONMENT
Conservation and Restoration of Natural Resources30
Pollution and Waste Prevention32
Accessible and Efficient Transportation Network34
ECONOMY
Thriving Local Food Systems38
Robust Local Economy40
Responsive Workforce Development42
Conclusion44
Sources for Additional Information









BOARD OF COMMISSIONERS



As your County Commissioners, we strive to responsibly serve the community with integrity and innovation. Buncombe County has made a commitment to protect the social, environmental, and economic health – the sustainability – of the community by focusing today's decision-making and actions on the impacts to future generations. To this end, we have supported staff efforts in implementing the Sustainability Plan that was first adopted in 2012 and has been updated to continue through 2021.

Building sustainability is not solely the work of the government. It is a systematic, integrating principle which every member of the community, whether they are an individual, business, or organization, can engage in and promote. The County strives to provide leadership to the community as we move forward together in all of our efforts. Given the social, environmental, and economic challenges we face as a nation, state and county, the time is now to embrace the benefits and need for sustainability and respond with action at the local level.

Brownie Newman Chairman Ellen Frost Commissioner

Jasmine Beach-Ferrara Commissioner

Joe Belcher Commissioner

Al Whitesides Commissioner Robert Pressley Commissioner

Mike Fryar Commissioner

SUSTAINABILITY PARTNERSHIP

The partners that contributed to the update of the Sustainability Plan were selected for their expertise and knowledge of current conditions, new initiatives, and anticipated policy and funding changes. These individuals are experts within their fields, and are also well seasoned in the County's sustainability efforts. Many of our partners have been involved and have helped shape the County's Plan since its inception. Buncombe County thanks our partners and is grateful for their knowledge and their commitment.

Angie Ledford

Buncombe County Emergency Services

Ashley Featherstone

WNC Regional Air Quality

Ben Teague

Asheville Chamber of Commerce

Charlie Glazener

Asheville City Schools

Clint Shepherd

Buncombe County Physical Facilities

Denise Braine

Buncombe County Planning & Development (Transportation)

Donna Cottrell

Buncombe County Planning & Development (Housing)

Gary Higgins

Buncombe County Soil & Water Conservation District

Kathy Hughes

Buncombe County (Citizen Participation)

Kevin Kimrey

Asheville-Buncombe Technical Community College Economic and Workforce Development

Kim Moretz

Buncombe County Pretrial Services

Kristy Smith

Buncombe County Solid Waste

Rasheeda McDaniels

Buncombe County Health and Human Services

Sheri Powers

Buncombe County Sheriff's Department

Steve Duckett

North Carolina Cooperative Extension

Susanne Swanger

Buncombe County Schools





The Buncombe County Sustainability Plan was adopted May 15, 2012. The Plan was developed to guide our growing community toward a more sustainable, improved quality of life. The Plan was designed to be implemented within five years of its adoption, and contained the commitment to revisit and update the Plan after the initial five year period. This is our first five-year Plan Update which was undertaken to ensure both the relevancy of the Plan and to maintain a positive direction for our community in the future.

We are committed to continually improve our community for the betterment of future generations as indicated by our Mission and Vision Statements. The Mission Statement (which focuses on what we plan to accomplish) and Vision Statement (which articulates our desired future) were crafted in order to help guide both County Government and the community as a whole in the development of goals, objectives, indicators, and strategies for implementation of the Plan. These statements help the community focus its efforts as we work towards our vision for the future.

Mission Statement

Buncombe County is dedicated to strengthening our quality of life for everyone by taking fiscally and socially responsible actions to ensure the prosperity of future generations. Our collective decisions as citizens, businesses, government, and organizations measurably enrich our environment, our community, and our economy.

Vision Statement

Buncombe County is a leader in sustainable practices through the collaboration of citizens, institutions, businesses, and government.

We promote a sense of community through public engagement. We celebrate a healthy, safe, well-educated, and thriving community with a sustainable quality of life. We are stewards of the environment who advocate the conservation, preservation, and restoration of resources. We are part of a community and environmentally-conscious economy that is stable and diverse. We have a strong sense of place, and continue to work to preserve our distinctive landscape and culture.

We are committed to continually improving our community for the betterment of future generations.

SUSTAINABILITY GOALS

COMMUNITY

- Quality Education
- Healthy Living
- Affordable, Green & Livable Housing
- Citizen Involvement
- **■** Equity in Access
- Safe Resilient Community

ENVIRONMENT

- Conservation & Restoration of Natural Resources
- Pollution & Waste Prevention
- Accessible & Efficient Transportation Network
- Thriving Local Food Systems
- Robust Local Economy
- Responsive Workforce Development

ECONOMY

This Sustainability
Plan Update contains
revised goals and
objectives in order to continue to

address the most relevant issues facing our community and to apply our efforts in the most productive manner. These goals and objectives address the wide-reaching and interconnected needs and desires of our community. The goals define what we want to achieve within our community, environment, and economy and the objectives serve as statements of action to provide guidance on how to obtain each goal. The goals and objectives are presented on the following pages.



GOALS & OBJECTIVES

COMMUNITY



QUALITY EDUCATION

- Increase high school graduation rate.
- Increase access to higher education.
- · Expand quality early childhood programs.
- Increase parent and community involvement in the educational system.
- Increase the percentage of children reading at grade level by the end of 3rd grade.



HEALTHY LIVING

- · Decrease infant mortality rate.
- Increase the use of recreation facilities, programs, and services.
- · Improve the safey of pedestrians and cyclists.
- Increase access to mental health and substance abuse services.
- Improve the ability of people with diabetes to better self-manage their illness.
- Increase access to affordable health insurance.



AFFORDABLE, GREEN, AND LIVABLE HOUSING

- Provide housing assistance for affordable and workforce housing.
- Support quality rental developments that are required to remain affordable.
- Increase financial capabilities for people to increase knowledge, build savings, and improve credit.
- · Expand housing repair programs.
- Continue to encourage the construction of Green Built NC certified homes.











CITIZEN INVOLVEMENT

- Increase voter registration in Buncombe County.
- · Increase the use of library programs and services.
- · Increase the use of the Buncombe County website.
- Increase volunteerism in Buncombe County.
- Increase the number of citizens willing to serve on Buncombe County Boards.
- Increase the use of social media.



EQUITY IN ACCESS

- Expand access to information.
- Expand provision of public transportation.
- Improve access to health care.
- Continue opportunities through which citizens receive education in food choices, nutrition, and food safety.
- Increase the number of recreational activities available in the community.
- Expand the provision of health and human services in collaboration with community partners.



SAFE RESILIENT COMMUNITY

- Ensure timely emergency service response.
- Offer alternatives to incarceration, including specialized courts and diversion programs.
- Promote crime prevention through site assessments for residences and businesses.
- Ensure public safety personnel are trained and prepared for emergencies.
- Engage the community as a partner through Community Policing activities.
- Encourage the location of critical facilities outside high hazard areas.

GOALS & OBJECTIVES







ENVIRONMENT



CONSERVATION AND RESTORATION OF NATURAL RESOURCES

- · Conserve and protect water resources.
- · Protect ecological systems and wildlife.
- · Promote energy conservation.
- Encourage sustainable land use.
- Educate the public in reducing their environmental footprint.



POLLUTION AND WASTE PREVENTION

- Improve air quality.
- · Improve water quality.
- · Reduce the use of harmful chemicals.
- Manage waste reduce, reuse, recycle.
- Reduce Buncombe County Government's carbon footprint.



ACCESSIBLE AND EFFICIENT TRANSPORTATION NETWORK

- Reduce the rate of increase of annual Vehicle Miles travelled (VMT).
- Increase commuting choices.
- · Increase fixed route public transportation ridership.
- · Extend greenways for pedestrians and cyclists.
- Encourage land development connected to existing transportation corridors.

ECONOMY



THRIVING LOCAL FOOD SYSTEMS

- Promote farmland preservation in order to decrease loss of agricultural land.
- Promote sustainable agricultural production and community gardening.
- Increase demand for locally produced foods.



ROBUST LOCAL ECONOMY

- · Increase the number of new jobs in Buncombe County.
- Increase the number of new jobs with earnings above \$50k.
- Maintain high employment.
- Recruit new business.
- Support the expansion of existing businesses.



RESPONSIVE WORKFORCE DEVELOPMENT

- Increase the number of specialized training courses offered for businesses in Buncombe County.
- Provide job applicant assessment and job training that fits anticipated and current job skills demand.
- Increase the number of companies participating in training and/or services for job creation or advancement.



INTRODUCTION

BUNCOMBE COUNTY'S Sustainability Plan outlined a five-year process for improving Buncombe County's community, environment, and economy, and established 14 goals within each of those three areas. Five years have passed since the Plan was adopted, and much has been learned and changed in that time. In 2016 Buncombe County began work on the Sustainability Plan Update, which also incorporates the fifth year Annual Report. Revised objectives, strategies, and indicators have been established for each goal to continue measuring progress over the next five years. The Plan Update does not intend to be a comprehensive summary of all progress within the County, but instead, focuses on important trends and data for which reliable information is available.

Information in the Sustainability Plan Update comes from many sources, and is a mix of fiscal and calendar year data. Most information is directly reported from those individuals whose daily work impacts the indicators' status. These individuals and those with whom they work maintain high quality programs and strive to improve services for Buncombe County. In addition to reports that are received annually from our partners, data is also tracked through agency reports and websites. All of the photos used throughout the report are from various aspects of Buncombe County and have been graciously provided by many of our local partners, including County staff.





DEVELOPING THE PLAN UPDATE

Buncombe County Government adopted its first internal Sustainability Plan in 2009. This Plan primarily focused on the operation of County facilities and fleet. Building from the success of this initial Plan, in 2011, the Board of Commissioners established a public stakeholder group to help create a County-wide Sustainability Plan. This Sustainability Plan focused on the three main goal areas of Community, Environment, and Economy. Through a collaborative effort involving staff, elected officials, community partners, citizens, and consultants, the Sustainability Plan was adopted by the Board of Commissioners on May 15, 2012. The intention of the Plan was to guide the efforts of both local government and the greater community toward sustainable practices over a five year time frame.

In the past five years, there have been shifts in trends and priorities, and growth and adaptation have occurred. One such change has been the need to reduce staffing costs and create better efficiencies by contracting out services. Another trend to increase efficiency and convenience has been co-locating some services and County departments, and creating integrated database systems. New construction and renovations of County buildings have been a priority. Examples of recently completed County facilities include the Judicial Complex, the Public Safety Training Center, and the Family Justice Center. This trend toward expansion and growth is seen elsewhere in the County. Our airport is completing a \$64 million expansion, and our hospital system is undergoing a \$400 million expansion. There is no doubt, our community is growing.

Throughout the five-year period of the initial Sustainability Plan, Annual Reports were issued with indicator data, strategies, and local photos supplied by many different sources. The Annual Reports captured information under each of the 14 original goals. Once trends were established, after the second year Annual Report, an effort was made to evaluate the indicator information from the baseline year.



In the spring of 2016, a framework for updating the Sustainability Plan was established. The current Plan's strengths and weaknesses were evaluated. The strengths included the commitment from our partners to pursue the Plan's objectives; the schedule for the issuance of the Annual Report; and the quality of the data included in the Plan. The weaknesses were the amount of data being requested and provided; and the lack of clear connection between the objectives, indicators, and strategies.

A committee was formed to update the Sustainability Plan in the summer of 2016 and worked with staff and the consultant to review the current goals, objectives, indicators, and strategies. Four meetings were held over a four month time period with workgroup sessions frequently occurring between each meeting.

Changes were made in the number of goals included in the Plan Update. Within the Community section of the Plan, the eight goals were reduced to six. Healthy People and Healthy Environments were combined into one goal: Healthy Living. Safe, Low-Crime Communities and Resistance to Natural and Manmade Hazards were combined into one goal: Safe Resilient Community. Other goal titles were modified to streamline or to clarify the goal concept (e.g., Quality Education replaced Educational Resources Which Match the Needs of the Community; Citizen Involvement replaced Participation in Community Decisions, etc.). Three goals remain to support Environment, and three to support Economy. In total, there are 12 goals in the Plan Update.

The committee was asked to review the current plan, and select no more than six (6) objectives (i.e., statement of action) per goal. They selected the most relevant objectives, either from the current Plan or by identifying new objectives. Many of the current Plan's objectives were used, but some changed. Because the committee members have each been involved in the Sustainability Plan process, and because they work every day as community leaders in the goal area they represent, they have the ability to decide upon the most appropriate objectives.

Once the objectives were agreed upon, the committee identified one indicator to measure each objective. This process was meant to establish a direct linkage between intentions and results. By associating one measurement per objective, there will be direct accountability for the annual progress made on each objective. Within the current Plan, that direct relationship had not been well established, and progress was measured using several different indicators.

The final challenge for committee members was deciding upon one strategy (i.e., plan of action) for each objective. The strategies represent the projects, programs, education, or outreach to achieve the objective. Within the framework of the Plan Update, only the strategies may change from year to year, and will be identified in the Annual Reports.

The draft Sustainability Plan Update was presented to the committee members in October 2016. Public review and comments were received between October and January 2017, with adoption on March 7, 2017.

PLANUPDATE



COMMUNITY

Buncombe County promotes a sense of community through public engagement. We celebrate a healthy, safe, well-educated, and thriving community with a sustainable quality of life.

The Buncombe County Sustainability Plan Vision Statement



OBJECTIVES:

INDICATOR STRATEGY

• Increase high school graduation rate.

Four-year high school graduation rate at Asheville City Schools (ACS) and Buncombe County Schools (BCS)

Provide personalized graduation plans for all students aligned to their career and college planning.

 Increase access to higher education. Number of students enrolled in college level courses in grades 9-12

Provide opportunities for students to enroll in college courses during high school.

Expand quality early childhood programs.

Number of children enrolled in four- and five-star rated child care centers

Expand accessible, affordable, high-quality preschool for 3 and 4 year olds through a public-private partnership.

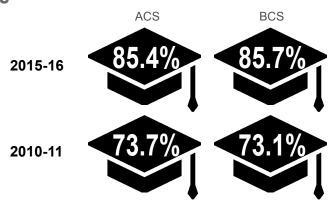
 Increase parent and community involvement in the educational system. Volunteer hours contributed to Asheville City and Buncombe County school systems

Provide a variety of opportunities for parents and families in areas such as academics, career and college planning, and parenting skills.

 Increase the percentage of children -: reading at grade level by the end of 3rd grade. Percentage of children reading at grade level by the end of 3rd grade

Provide research-based, grade level reading instruction supported through high quality professional development and classroom coaching using a variety of digital and print resources.

Increase high school graduation rate.



Increase parent and community involvement in the educational system.

33,500

121,140

BCS

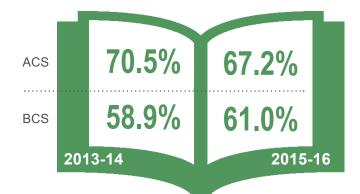
Volunteer hours contributed to the school systems in the 2015-16 school year

Expand quality early childhood programs.



Total enrolled in four- and five-star child care centers and family child care homes (out of the total 4,152 in child care centers)

Increase the percentage of children reading at grade level by the end of 3rd grade.



Increase access to higher education.

87

2,802



Number of students enrolled in college level courses in grades 9-12 in the 2015-16 school year





INDICATOR STRATEGY

OBJECTIVES:

ODSECTIVES.				
Decrease infant mortality rate.	•:•••	Infant mortality rate in Buncombe County		
	••••••	Promote preconception health and access to adequate prenatal care.		
 Increase the use of recreation facilities, programs, and services. 		Number of adults participating in Buncombe County adult recreation activities and leagues		
	**	Use social media to promote recreation facilities, programs, and services.		
 Improve the safety of pedestrians and cyclists. 		Number of traffic related pedestrian and cyclist injuries in Buncombe County		
	**********	Educate residents through the Watch For Me safety campaign.		
 Increase access to mental health and substance abuse services. 		Number of Medicaid clients receiving mental health and substance abuse services		
	-:: <u>; </u>	Coordinate with the Local Management Entity (LME) to strengthen mental health and substance abuse services.		
 Improve the ability of people with diabetes to better self-manage their illness. 		Diabetes mortality rate in Buncombe County		
		Support the availability of diabetes prevention and management programs.		
 Increase access to affordable health 	•:: <u>·</u> ·	Percentage of uninsured adults between the ages of 19-64		
	•••			

Promote Affordable Care Act information and

enrollment assistance.

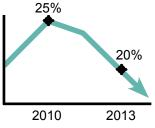
insurance.

Decrease infant mortality rate.

2014 2015 6.6

Deaths per 1,000 live births

Increase access to affordable health insurance.



Uninsured 19-64 year olds

Improve the ability of people with diabetes to better self-manage their illness.



compared to **13.3** in 2013

Diabetes mortality rate per 100,000 people in BC in 2014

Increase the use of recreation facilities, programs, and services.

× 260

Adults participated in BC adult recreation activities and leagues in FY2016

Increase access to mental health and substance abuse services.

> clients receiving mental health and substance abuse services

in FY 2015

Improve the safety of pedestrians and cyclists.

27 8



Bicycle crashes



FY 2015

compared to 73 total crashes in 2008



INDICATOR STRATEGY

OBJECTIVES:

•	Provide housing assistance for affordable and workforce housing.
	· ·

Number of units assisted through Buncombe County funding

Continue to fund the Buncombe County Affordable Housing Services Program.

 Support quality rental developments that are required to remain affordable. Number of affordable rental units assisted with Buncombe County funding

Participate with the HOME Consortium Board to prioritize rental development.

 Increase financial capabilities for people to increase knowledge, build savings, and improve credit. Number of participants in financial education classes through OnTrack Financial

Provide money management, credit education, and counseling.

Expand housing repair -: programs.

Amount of funding supporting emergency repair programs

Partner with organizations that complete emergency home repairs.

 Continue to encourage the construction of Green Built NC certified homes. Number of Green Built NC (Formerly Healthy Built) certified homes

Increase the amount of Buncombe County Affordable Housing Services Program application points awarded for Green Built NC certified units.

Expand housing repair programs.

\$100,000

Amount spent on emergency repair programs in FY2016 resulting in **30 repairs**



Continue to encourage the construction of Green Built NC certified homes.

148

Green Built NC certified homes in progress in BC in FY2015

1,116 total homes certified since 2011

Support quality rental developments that are required to remain affordable.



Rental units assisted with BC funding in FY2016

114 total since FY2012

Increase financial capabilities for people to increase knowledge, build savings, and improve credit.

Number of participants in OnTrack financial education classes in FY2016





195 + 158 + 75 + 129 + 87

FY2012 FY2013 FY2014 FY2015 FY2016

Provide housing assistance for affordable and workforce housing.

= 644

Families assisted through affordable housing programs in the County since 2012

INDICATOR STRATEGY

OBJECTIVES:

Increase voter registration in Buncombe County.

 Increase the use of library programs and services.

 Increase the use of the Buncombe County website.

 Increase volunteerism in Buncombe County.

 Increase the number of citizens willing to serve on Buncombe County Boards.

Increase the use of social media.

Number of registered voters

Conduct outreach to community groups, libraries, and high schools with registration drives.

Number of Buncombe County residents attending library programs

Increase social media advertising of programs in each of the branch library areas.

Number of hits on Buncombe County website

Include the web address on all print and online media, and keep web information current.

Number of volunteers through Asheville-Buncombe United Way Initiatives

Advertise volunteer opportunities online and through school and employer Resource Teams.

Number of applications received for Boards

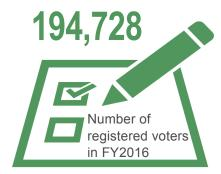
Create a virtual online academy to inform citizens about the County, service opportunities on boards and commissions, and how to volunteer.

Number of views of Buncombe County social media

Invest advertising funds in social media marketing with strategic posts encouraging citizen involvement.




Increase voter registration in Buncombe County.



4.8% increase since 2012

Increase the use of the Buncombe County website.



Increase the use of library programs and services.

115,465

Number of residents who attended library programs in FY2016 compared to **110,179 residents** in FY2015

Increase the use of social media.



2013 2016

Increase the number of citizens willing to serve on BC Boards.

81

Applications received for 131 seats in 2016 (including 36 reappointments)



compared to **75** received for 76 seats in 2015 (including 45 reappointments)

Increase volunteerism in Buncombe County.



Number of volunteers through United Way Initiatives in 2015

compared to **3,403** in 2014

INDICATOR STRATEGY

OBJECTIVES:

Expand access to information.

Number of new videos produced and played on BCTV

Improve the quality of video and social media content, and publicize community events, resources and programs.

Number of Mountain Mobility passenger trips

Promote Mountain Mobility services through presentations to communities and agencies and distribution of Trailbrazer brochures and flyers to existing and potential markets.

 Improve access to health care.

Expand provision of

public transportation.

Number of patients served through Western North Carolina Community Health Services

Promote medical care home model for integrated health care.

 Continue opportunities through which citizens receive education in food choices, nutrition, and food safety. Number of participants in Expanded Food and Nutrition Education Program (EFNEP) and Family & Consumer Science (FCS) classes

Ensure the continuation of the EFNEP and FCS programs by coordinating with partners (HHS, WIC, and faith based organizations) to identify qualified participants.

 Increase the number of recreational activities available in the community. Number of participants in Buncombe County Recreation Services activities, programs, or facilities

Plan new recreation programming in response to customer feedback and community trends.

 Expand the provision of health and human services in collaboration with community partners. Number of Buncombe County contracts with government entities, nonprofits, and the private sector to provide health and human services

Partner with a broad array of community organizations to deliver health and human services.

Expand the provision of health and human services in collaboration with community partners.

172

Number of BC contracts to provide health and human services in FY2015



Improve access to health care.



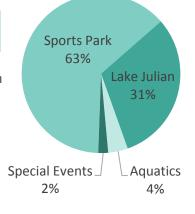
14,740

Patients served through WNC Community Health Services in 2015 compared to **14,480** in 2014

Increase the number of recreational activities available in the community.

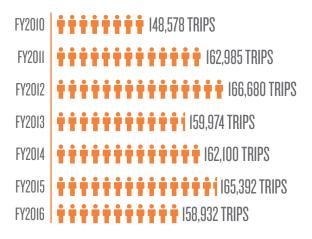
834,811

Number of participants in BC Recreation Services activities, programs, or facilities in FY2016



Expand provision of public transportation.

MOUNTAIN MOBILITY PASSENGER TRIPS



Expand access to information.



Continue opportunities through which citizens receive education in food choices, nutrition, and food safety.

2,500

Number of participants in EFNEP and FCS classes in 2015

11,959

Total since 2012



SAFE RESILIENT COMMUNITY

INDICATOR STRATEGY

OBJECTIVES:

 Ensure timely emergency service response.

 Offer alternatives to incarceration, including specialized courts and diversion programs.

 Promote crime prevention through site assessments for residences and businesses.

 Ensure public safety personnel are trained and prepared for emergencies.

 Engage the community as a partner through Community Policing activities.

 Encourage the location of critical facilities outside high hazard areas. Average response time for Buncombe County Sheriff's Department emergency calls

Provide deputies with adequate training and equipment to efficiently answer calls and use Resource Management Systems (RMS) to predict and schedule staff for high volume call times.

Number of alternatives to incarceration supported through Buncombe County

Partner with the courts, law enforcement, and local agencies to implement programming based on nationally recognized best practices.

Number of assessments made to improve safety and security of property and businesses

Continue to meet with the community using productive analytics including RMS to identify problem areas and offer safety assessment services.

Number of training hours for public safety personnel through the Buncombe County Public Safety Training Center

Offer training each year that is focused on current issues and officer needs such as defensive tactics, taser use, firearms, active shooter, and driver training.

Number of Community Oriented Problem Solving (COPS) teams community meetings

Use COPS teams to identify and problem solve in areas with increased crime.

Critical facilities newly permitted to be located in the 100-year floodplain

Require a pre-application meeting for critical facilities locating in the 100-year floodplain to explain risks and requirements.

Ensure timely emergency response.

FY2010



Average response time in minutes for BC Sheriff emergency calls

Engage the Community as a partner through Community Policing activities.



Number of COPS teams community meetings in FY2015

33 total since 2012

Offer alternatives to incarceration, including specialized courts and diversion programs.



Number of alternatives to incarceration supported through BC in FY2016 compared to 7 alternatives in 2012

Promote crime prevention through site assessments for residences and businesses.

Number of assessments made by the BC Sheriff's Department in FY2015

55 total since 2011



Encourage the location of critical facilities outside high hazard areas.

Critical facility newly permitted in the 100-year floodplain in 2015 (the only critical facility permitted in the floodplain since 2012)




Ensure public safety personnel are trained and prepared for emergencies.

Number of training hours for public safety personnel in FY2016

17,870 total hours since FY2013









INDICATOR

STRATEGY

OBJECTIVES:

 Conserve and protect water resources. Linear feet of streams restored by the Soil & Water Conservation District (SWCD) and partners

Utilize state programs (e.g. NC Agricultural Cost Share Program (NCACSP), Community Conservation Assistance Program, and Natural Resources Conservation Service programs) to restore stream banks and riparian areas.

 Protect ecological systems and wildlife. Acres of plans by SWCD and the USDA Natural Resources Conservation Service (NRCS) with wildlife habitat improvement

Partner with the NRCS to write plans for private lands that contain provisions for wildlife habitat improvement.

Promote energy conservation.

Energy intensity measurement (kBTU/sf) for Buncombe County facilities

Execute commodity-saving initiatives through the existing Buncombe County portfolio to promote the conservation of energy.

• Encourage sustainable land use. •:

Number of acres of conservation plans by SWCD and NRCS

Maximize the tools available through the NC Conservation Partnership to write and implement conservation plans on rural lands in the County.

 Educate the public in reducing their environmental footprint. Number and reach of environmental education programs by SWCD

Utilize existing state and local environmental education programs (e.g. NC Envirothon, Food Land & People, Conservation Contests, Environmental Education Field Days) and other activities/programs outlined in the District's Annual Plan of Work.

Promote energy conservation.



59.48 **kBTU/SF**

Energy intensity measurement (kBTU/sf) for BC facilities in FY2016

Protect ecological systems and wildlife.

365

Acres of plans by SWCD and NRCS with wildlife habitat improvement in FY2016

656 total acres since FY2013

Conserve and protect water resources.

Linear ft of streams restored by the SWCD and partners in FY2016

5,013 total LF since FY2011

Encourage sustainable land use.

1,567

Number of acres of conservation plans by SWCD and NRCS in FY2016

6,423 total acres since FY2012

Educate the public in reducing their environmental footprint.

Number of education programs by SWCD in FY2016

73,653

Population reached by SWCD education programs in FY2016

233,622 total reached since 2012





POLLUTION AND WASTE PREVENTION

OBJECTIVES:

INDICATOR STRATEGY

Improve air quality.

Current Design Value for Ozone in the County

Partner with local, regional, and state agencies to facilitate air quality improvements.

Improve water quality. -:

Number of NC Agricultural Cost Share Program projects

Work with citizens who have NC Agricultural Cost Share Program contracts to provide services to expedite installation of projects.

 Reduce the use of harmful chemicals. Number trained in Integrated Pest Management (IPM) by Cooperative Extension

Pursue additional funding for Integrated Pest Management education.

 Manage waste-reduce, reuse, recycle. Amount of recycled goods (household, commercial, household hazardous waste, special waste)

Educate the public about their options to recycle through website, brochures, quarterly newspaper inserts, tours of the landfill facility, school education, and media outlets.

 Reduce Buncombe County Government's -: carbon footprint. Metric tons of CO₂e (carbon dioxide equivalents)

Implement low cost/no cost facility conservation measures and capital improvement projects to reduce carbon emissions.

Improve air quality.

Current Design Value for Ozone in BC in 2015 (In parts per billion), compared to **67 PPB** in 2011





Improve water quality.

Number of NC Agricultural Cost Share Program projects in FY2016

42 total projects since FY2012

Reduce the use of harmful chemicals.





Number of people trained in IPM by the Cooperative Extension in 2015

34,294 total trained since 2012

Reduce Buncombe County Government's carbon footprint.



Metric tons of CO₂e (carbon dioxide equivalents) in FY2016 (Not including landfill emissions) compared to **15,385 mtCO₂e** in FY2015

Manage waste - reduce, reuse, recycle.

Amount of recycled goods in FY2016



69 TONS
HOUSEHOLD
HAZARDOUS WASTE

254 TONS
TOTAL SINCE FY2012



365 TONS
WHITE GOODS

1,816 TONS
TOTAL SINCE FY2012



2,552 TONS

12,473 TONS
TOTAL SINCE FY2012



28 TONS

134 TONS
TOTAL SINCE FY2012



2.4 TONS
ANTIFREFZE

TOTAL SINCE FY2012



1.6 TONS
LEAD ACID
BATTERIES

16 TONS Total since Fy2012



163 TONS
ELECTRONIC

768 TONS
TOTAL SINCE FY2012



OBJECTIVES:

INDICATOR STRATEGY

 Reduce the rate of increase of annual Vehicle Miles Travelled (VMT). Percent change in VMT within Buncombe County

Promote awareness and use of Park-and-Ride lots.

Increase commuting choices.

Number of Facebook followers on Go Mountain Commuting website

Partner with the regional Transportation Management Demand Program to increase participation in commuting options like carpools, vanpools and transit.

 Increase fixed route public transportation ridership. Annual passenger trips provided by Asheville Redefines Transit (ART)

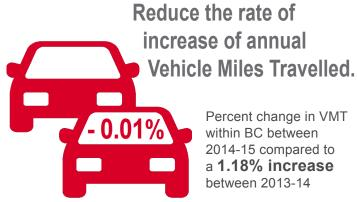
Conduct collaborative outreach efforts with the City of Asheville's ART fixed route system.

 Extend greenways for pedestrians and cyclists. Miles of greenways throughout Buncombe County and all municipalities

Work with the North Carolina Department of Transportation (NCDOT) to integrate multi-use paths into highway construction and road upgrade projects.

 Encourage land development connected to existing transportation corridors. Percent of County households within 1/4 mile of transportation options (Greenways, bus stops, Mountain Mobility Trailblazer route, and sidewalks)

Promote the Community Oriented Development option under the County's Zoning Ordinance that allows density bonuses for affordable housing along existing transportation corridors.



Percent change in VMT within BC between 2014-15 compared to a 1.18% increase

Encourage land development connected to existing transportation.


96%

25%

COA

(excluding Asheville)

Percent of households within 1/4 mile of transportation options



Increase commuting choices.

228

Number of Facebook followers on Go Mountain Commuting website in FY2016



Increase fixed route public transportation ridership.

2,156,236 Passenger trips provided by **Asheville Redefines Transit** in FY2016

7,944,953 total trips since FY2012

Extend greenways for pedestrians and cyclists.

13.5

miles of greenways throughout BC in 2016 with 102 miles of proposed greenways

48.9

Additional miles of Mountains-to-Sea Trail in BC



ECONOMY

We are part of a community and environmentally-conscious economy that is stable and diverse.

The Buncombe County Sustainability Plan Vision Statement







THRIVING LOCAL FOOD SYSTEMS

OBJECTIVES:

INDICATOR STRATEGY

 Promote farmland preservation in order to decrease loss of agricultural land. Acres in land protection programs (Voluntary Agricultural District program (VAD), Enhanced Voluntary Agricultural District program (EVAD), conservation easements)

Increase public awareness of the need to conserve local farmlands and the availability of local and state programs (e.g. the Voluntary Agricultural District (VAD), Enhanced Voluntary Agricultural District (EVAD), and conservation easements).

 Promote sustainable agricultural production and community gardening. Number of citizens who obtained knowledge or developed new skills in farming, gardening, agritourism, farm marketing and related areas as a result of Cooperative Extension training and information

Maintain training programs in agricultural production and community gardening disciplines (e.g. farming, gardening, agritourism, farm marketing, and related areas).

 Increase demand for locally produced foods. Number of local outlets (restaurants, retail, tailgate markets, community supported agriculture (CSA) programs, and other outlets)

Expand the Health & Human Services Pop-Up Markets to provide local and healthy food at four additional community sites.





Promote farmland preservation in order to decrease loss of agricultural land.

295

Acres in land protection programs in FY2016

3,408 total acres protected since FY2012



Promote sustainable agricultural production and community gardening.

112,000



Number of citizens who obtained knowledge or developed new skills in 2015

Increase demand for locally produced foods.













=283

27

CSA'S

17 TAILGATE MARKETS

ROADSIDE STANDS

U-PICK FARMS

K RE S GRO

RETAIL GROCERIES

RESTAURANTS

OTHER OUTLET Number of local outlets in 2016 compared to **232** in 2011

OBJECTIVES:

INDICATOR STRATEGY

 Increase the number of new jobs in Buncombe County. Number of new jobs announced through the Chamber of Commerce

Promote Asheville-Buncombe as a centralized hub for entrepreneurship to efficiently connect entrepreneurs, talent, and investors to one another, and to startup resources.

 Increase the number of new jobs with earnings above \$50k. Number of new jobs with earnings above \$50k announced through the Chamber of Commerce

Promote Asheville-Buncombe's new target industries and explore targeted niche opportunities such as Micro-electromechanical systems (MEMS).

Maintain high employment. Unemployment rate in Buncombe County

Host the Annual Homecoming Career Fair, the region's largest career fair connecting employers with job seekers.

Recruit new business. -:

Number of new businesses successfully recruited by the Chamber of Commerce

Target high growth and Inc. 5000 firms from major East Coast markets where there are existing business ties to Asheville for expansion/relocation into Asheville-Buncombe County.

 Support the expansion of existing businesses. Number of expansions of existing businesses reported by the Chamber of Commerce

Work with partners to ensure real estate options, infrastructure, and other attraction components that meet the needs of current and prospective employers, and evaluate gaps with respect to the needs of target and expanding industries.

Increase the number of new jobs in Buncombe County.

Number of new jobs announced through the Chamber of Commerce in FY2015



1,184 total new jobs announced since 2012

Support the expansion of existing businesses.

Number of expansions of existing businesses reported by the Chamber of Commerce in FY2015

2



920 total jobs created through expansion since 2013

Maintain high employment.

7.7 7.5 4.7 4.3 2012 2013 2014 2015

Increase the number of new jobs with earnings above \$50k.



Recruit new business.



Number of new businesses successfully recruited by the Chamber of Commerce in FY2015

8 total since 2012



INDICATOR STRATEGY

OBJECTIVES:

 Increase the number of specialized training courses offered for businesses in Buncombe County. Number of specialized training courses offered for businesses by Asheville-Buncombe Technical Community College Economic and Workforce Development/Continuing Education Program

Increase the number of state funded Customized Training Program (CTP) projects as businesses locate or expand in Buncombe County through local economic development efforts.

 Provide job applicant assessment and job training that fits anticipated and current job skills demand.

Number of NC Career Readiness Certifications in Buncombe County

Achieve Work Ready Community status.

 Increase the number of companies participating in training and/ or services for job creation or advancement. Number of companies participating in training and/or services through A-B Tech Economic and Workforce Development/Continuing Education Program

Connect Economic & Workforce Development (EWD) staff with local businesses and industry to analyze training needs and provide specialized training events.





Increase the number of companies participating in training and/or services for job creation or advancement.



Number of companies participating in training and/or services in FY2016

271 total companies participating since FY2012

Increase the number of specialized training courses offered for businesses.



Number of specialized training courses in FY2016

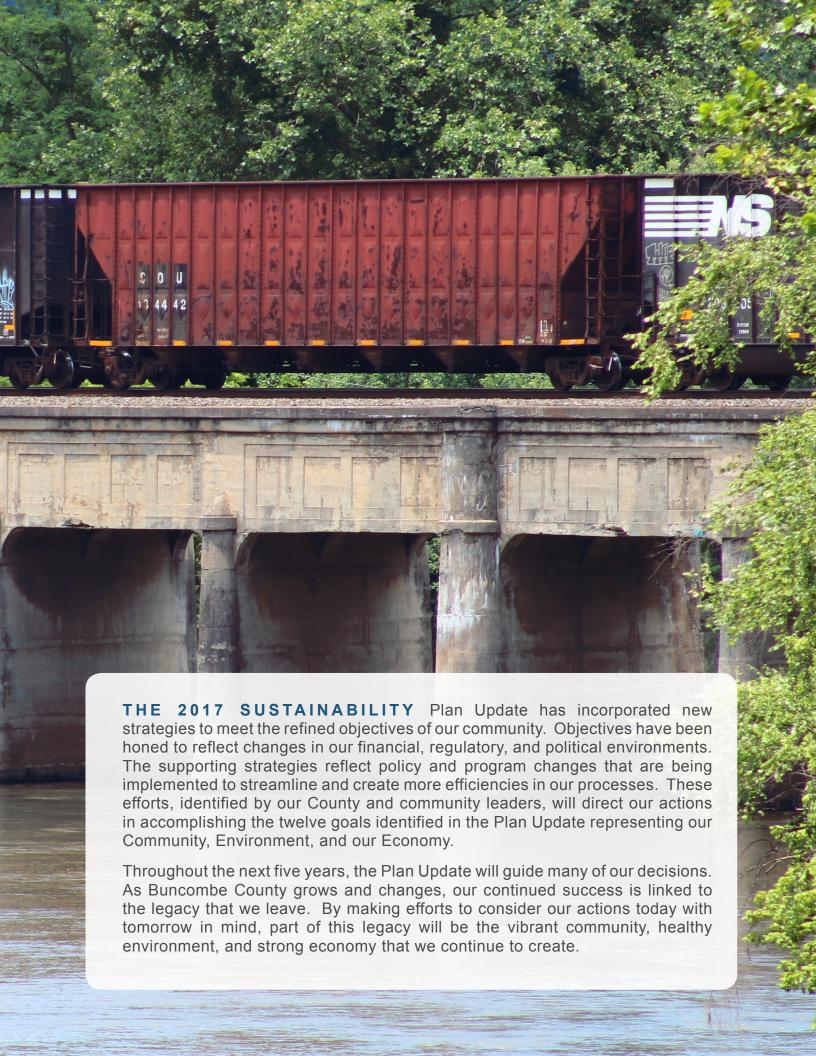
428 total courses since FY2012

Provide job applicant assessment and job training that fits anticipated and current job skills demand.



5,055 Number of NC Career Readuless Certifications in BC from January 1, 2012 through September 30, 2016 Number of NC Career Readiness





SOURCES

Information sources within the Sustainability Plan Update and the fifth year Annual Report have been obtained from the following organizations and plans:

- Appalachian Sustainable Agriculture Program (ASAP)
- Asheville Area Chamber of Commerce 5X5 Plan
- Asheville-Buncombe Technical Community College
- Asheville City Schools
- **Buncombe County Government**
- Buncombe County Health & Human Services Annual Report
- **Buncombe County Schools**
- Buncombe Partnership for Children
- City of Asheville Transportation Department
- French Broad River Metropolitan Planning Organization (MPO)
- Land-of-Sky Regional Council
- Mountain Area Health Education Center (MAHEC)
- North Carolina Community Health Improvement Process (CHIP)
- North Carolina Cooperative Extension
- North Carolina Department of Public Instruction (NCDPI)
- North Carolina Department of Transportation (NCDOT)
- North Carolina State Center for Health Statistics
- OnTrack Financial Education & Counseling
- Soil and Water Conservation District
- USDA Natural Resources Conservation Service
- United States Probation Office Western District of NC
- Western North Carolina Air Quality







SUSTAINABILITY PLAN UPDATE & 2016 ANNUAL REPORT FOR BUNCOMBE COUNTY

Download this report online: buncombecounty.org/Sustainability