

Buncombe County FY2025 2nd Quarter Financial Report

Melissa Moore



FY2025 2nd Quarter Items for Review

- ✓ General Fund Budget to Actual Summary
- ✓ Solid Waste Fund- Enterprise Fund
- ✓ County Capital Projects



FY2025 General Fund Budget to Actual Revenue by Type

(in millions)

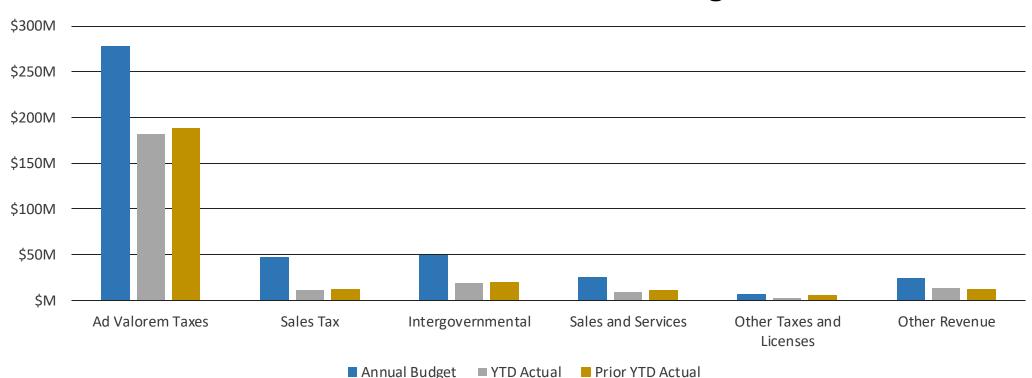
Q2 = 50% of the fiscal year

*Amended Budget = \$444.6M

YTD Actual = \$263.4M

PY YTD Actual = \$246.7M

53.2% of budget, 4.2% decrease from PY







FY2025 General Fund Budget to Actual Expenditure by Function

(in millions)

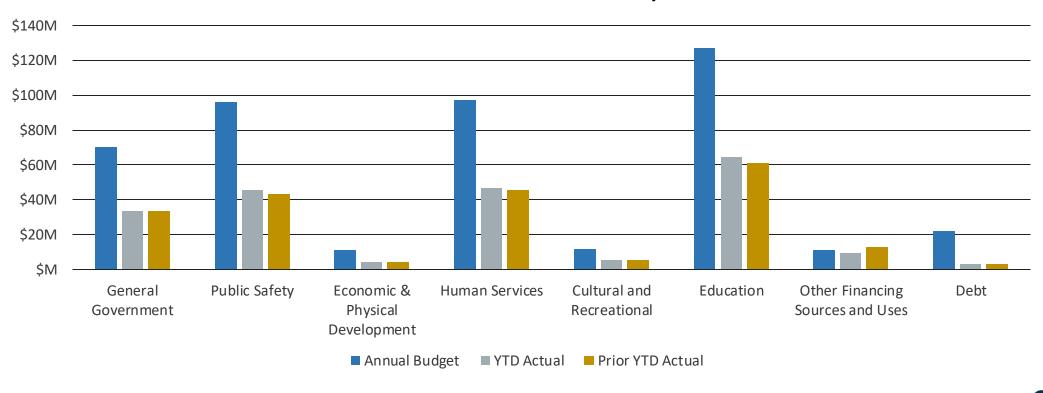
Q2 = 50% of the fiscal year

Amended Budget = \$444.6M

YTD Actual = \$213.3M

PY YTD Actual = \$207.0M

48.0% expended, 3.0% increase from PY



FY2025 General Fund Budget to Actual Expenditure by Category

(in millions)

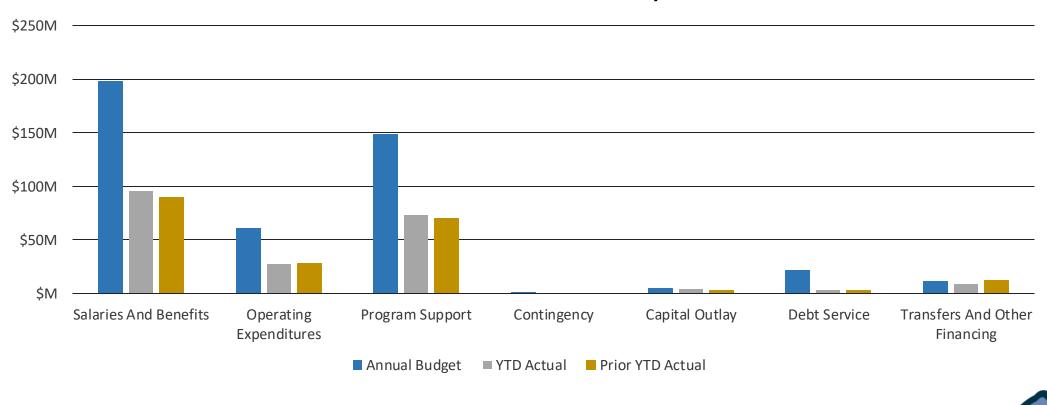
Q2 = 50% of the fiscal year

Amended Budget = \$444.6M

YTD Actual = \$213.3M

PY YTD Actual = \$207.0M

48.0% expended, 3.0% increase from PY



FY2025 Solid Waste Fund Budget to Actual Revenue by Type (in millions)

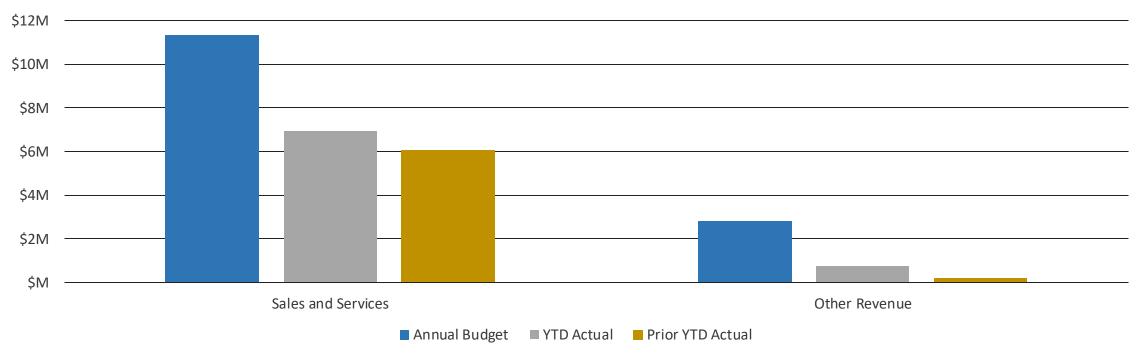
Q2 = 50% of the fiscal year

*Amended Budget = \$18.5M

YTD Actual = \$7.7M

PY YTD Actual = \$6.2M

41.7% of Budget, 23.8% increase from PY





*Includes Appropriated Fund Balance of \$4.4M

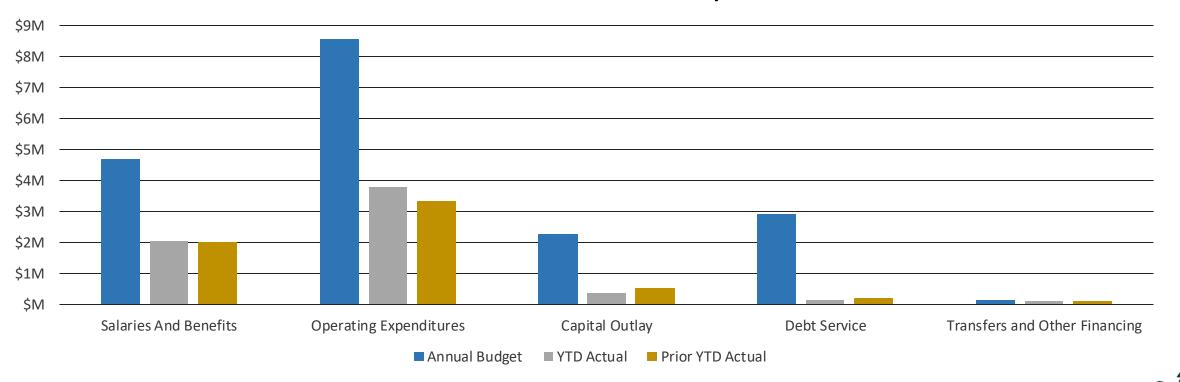


FY2025 Solid Waste Fund Budget to Actual Expenditure by Category (in millions)

Q2 = 50% of the fiscal year

Amended Budget = \$18.5M YTD Actual = \$6.5M PY YTD Actual = \$6.1M

35.0% expended, 5.6% increase from PY

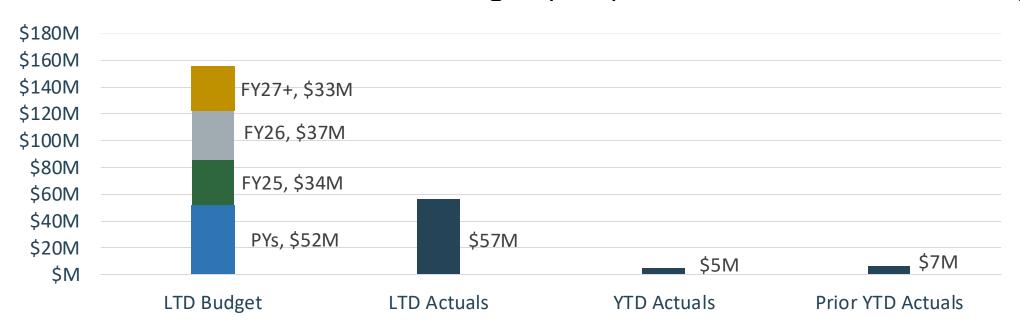


FY2025 County Capital Projects

(in millions)

LTD Budget = \$155.4M LTD Actuals = \$56.8M YTD Actuals = \$5.0M PY YTD Actuals = \$6.5M

36.5% of Budget (LTD), 23.9% decrease from PY (YTD)





Questions?

